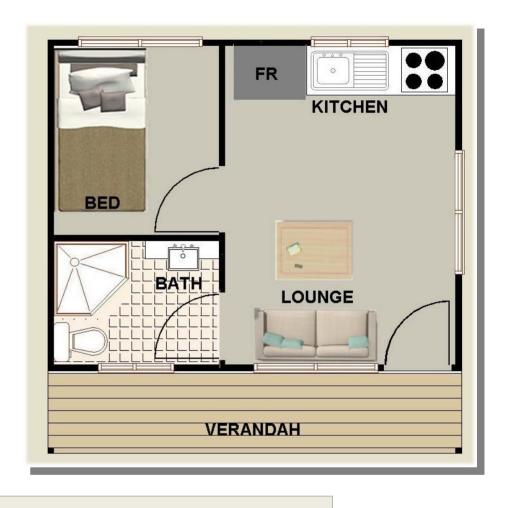
Australian Home Design: 25 Cabin

1 Bed + 1 Bath







Width 5.0 meters x 5.0 meters

Sizes

Living area: 20.0 m2 Deck area: 5.0 m2

Total Area: 25 m2 includes deck areas

Australian Design Services

A Design World Of Difference

www.australianfloorplans.com

About Our Concept Home Plans

Our concept house plans were created as preliminary house plans for clients or builders.

Choose a plan and tweak it to your lifestyle or have us complete the plans as is. As an option, you can have your local home designer complete the full construction plans for you or we can offer you a low cost set of working drawings ready for construction.

This free pack will have the copyright watermark removed and you will have the full use of the plans.

Included In Our Concept Plans & Copyright Pack:

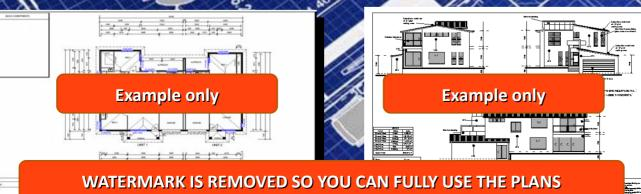
• Concept plan • Concept Elevations • Copyright to use plan • PDF so you can print off as many as you want











Australian floor plans

COPYRIGHT LICENSE

The copyright is recorded in our records, yours is recorded in Your Name, with the copy right to build <u>one time</u> at any location, making changes in full or in part. This includes worldwide right to build

LICENSE Australian floor plans hereby grants you the non-exclusive worldwide rights

To build in part or in full. License to use the plan on literature, used as a guide for house planning one time only. License to build the design or part thereof once per licence fee, one time only.

WHEREAS, Aus NOT INCLUDE t Documents and To

Example only

his DOES r lease its

Please Note

All construction plans ordered through the Australian Floor Plans and Brockston Ply Ltd are provided as-is and Australian Floor Plans and Brockston Ply Ltd disclaims all other warranties, express or impiled, including merchantability or fitness of purpose. Construction plans may not be returned for credit and/or refund under any circumstances. Australian Floor Plans and Brockston Ply Ltd is not liable for incidental, special, consequential, or indirect damages of any kind, including, but not limited to, loss of anticipated profits, business opportunity, or other economic loss arising out of the use of services or any construction plans received from Australian Floor Plans and Brockston Ply Ltd even if the Australian Floor Plans and Brockston Ply Ltd is advised of the possibility of such damage.

It is the customer's responsibility to ensure the accuracy, compliance with applicable statute or regulation, and fitness of purpose of any plans or construction information received from Australian Floor Plans and Brockston Pty Ltd prior to use thereof. In the event any liability is imposed on Australian Floor Plans and Brockston Pty Ltd, Australian Floor Plans and Brockston Pty Ltd plans.

All council and state requirements for permits and drafting license are the responsible of the buyer and not the responsibility of Australian Floor Plans and Brockston Pty Ltd.

We are engaged as an employee and you are assumed to be acting as the builder or building Contractor Quote excludes costs for; Council Application, Form 15 & 16 Engineering and Site Contours

Quote excludes costs for, Council Application, Form 15 & 16 Engineering and Site Contours Any Payment made is taken as accepting the conditions and that you agree to defend, indemnify and hold harmless Australian floor plans, Brockston Pty Ltd

And its directors and staff for any third-party claims which may arise from the use of the plans or copyright infringements. All payments are non-refundable.

Kind Regards



DO YOU WANT MORE DETAILED PLANS? Buy Our Construction Plans & Copyright Licence Pack

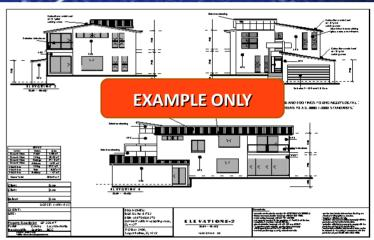
2. Full House Plan Set - \$895

Full set of construction plans for the home shown in the above images. These are ideal for builders as they are a full set of working drawings. The full house plan set is pre-drawn so no changes to the plan can be made. The Full House Plan Set is a discounted set of plans as the cost of drawing is shared over many buyers. If you want to customise the plan you would then need to choose the Custom Design Set as set out below, and we will make any changes to the plan prior to posting.

Includes:

- Floor plan with all dimensions nominated.
- Elevation Plans
- Electrical Plans
- Bracing Plans
- Tie Down Details
- Building Notes Page
- Sketch Plan
- 3D Render of Façade
- All the above plans are classified as "Full Working Drawings"
- A site plan can be provided if required for a cost of \$250.00.





Do you want modifications to this design
Order our Custom Design Set - See below for more details

Do you want modifications to this design


3. Custom Design Set - Free Quote

A Custom Design Set is a full set of construction plans as per the Full House Plan Set, however we also will make custom changes as per your requirements. When you request a change to a plan, example room sizes, window changes, layout changes etc our Custom Design Team need to redraw all the plans to reflect your changes. This is very labour intensive and time consuming as creating a full set of working drawings with roof changes and bracing changes can take 5-7 days labour. Even a small change like a window change will still need all the plans to be altered. However our discounted Custom Design Set is dramatically cheaper than most Design Companies

Includes: (Customised to your requirements)

- Floor plan with all dimensions nominated.
 - Elevation Plans
 - Electrical Plans
 - Bracing Plans
 - Tie Down Details
 - Building Notes Page
 - Sketch Plan
 - 3D Render of Façade
- All the above plans are classified as "Full Working Drawings"
- A site plan can be provided if required for a cost of \$250.00.
- Please contact us with any questions for Custom Design Set and we will call you back to discuss it further

admin@australianfloorplans.com





| | Australainfloo | rplans.com | | | | | <u>Custom Changes</u> | |
|------------------------|---|--|--------------------------------------|------------|------------|--------------------------------|---|--|
| | | Dwg# | | | | | Custom changes are easy. Just fill | |
| | | | | | | | in this form and fax it to us. If you have a rough sketch you can send that as well. | |
| | Mobile | e No: | | | | | | |
| | | | | | | | | |
| Please Circle required | | | Please Circle r | e required | | | We will quote the changes and | |
| | Timber Elevated | floor | | | Double | | email it to you. | |
| 20 dea | 22.5 dea | 25 dea | - | , | | | T | |
| | 2 | | Land | | | | You can email the form to | |
| 2440mm | 2550mm | 2740mm | Slope of Land - Looking from street | | | | | |
| 2 3 | 4 5 | | | | | admin@australianfloorplans.com | | |
| Lounge | Home Cinema | Family | Falls right to left | | | | | |
| Town wate | Water Tank | | Rise from the road | | | | Or | |
| Brick | Hardiplank | Render | Falls from the road | | | | F 07 22400046 | |
| Gas | Electric Heating | Solar Heating | Notes: To have a Land survey is best | | t | Fax: 07 33190916 | | |
| N2 | N3 N4 | C1 C2 | Frame | | | | | |
| Single | Double | 3 storey | Wall & Roof Frame | Timber | Steel | Block | | |
| Sewer | Treatment Plant | | | | | | | |
| | | | | | | | | |
| require spec | al sizes for the roo | ms otherwise we will | use STD rooms sizes | | | - | | |
| | | | | | | | | |
| | quired Concrete 20 deg Roof Tiles 2440mm 2 3 Lounge Town wate Brick Gas N2 Single Sewer | Mobile Quired Concrete Timber Elevated 20 deg 22.5 deg Roof Tiles Metal roof 2440mm 2550mm 2 3 4 5 Lounge Home Cinema Town wate Water Tank Brick Hardiplank Gas Electric Heating N2 N3 N4 Single Double Sewer Treatment Plant | | | Mobile No: | Mobile No: | | |

Email or fax to Australian floor plans Fax: 07 33190916 - Email:admin@australianfloorplans.com

| DATE:/ | | Australainfloo | | | | | | | | |
|-----------------------------------|--------------|-----------------------|----------------------|--------------------------------------|---------------------|-----------|-------|--|--|--|
| Client: Dwg# | | | | | | | | | | |
| Address: | | | | | | | | | | |
| Phone No: | | Mobile | e No: | | | | | | | |
| P or SP#: | | | touse Design: | | | | | | | |
| lease Circle rea | juired | | | Please Circle required | | | | | | |
| loor | | Timber Elevated | floor | Garage | | Double | | | | |
| | 20 deg | 22.5 deg | 25 deg | Local Council is | | | | | | |
| oof Material | Roof Tiles | Metal roof | | <u>Land</u> | | | | | | |
| eiling Height | | 2550mm | 2740mm | Slope of Land - | Looking fr | om street | | | | |
| o of bedrooms | 2 3 | 4 5 | | Falls left to righ | Falls left to right | | | | | |
| ther rooms req | Lounge | Home Cinema | Family | Falls right to lef | Falls right to left | | | | | |
| ater | Town wate | Water Tank | | Rise from the road | | | | | | |
| adding | Brick | Hardıplank | Render | Falls from the road | | | | | | |
| ot Water | Ga5 | Electric Heating | Solar Heating | Notes: To have a Land survey is best | | | t | | | |
| racing (if known) | N2 | N3 N4 | CI C2 | Frame | | | | | | |
| ouse levels | Single | Double | 3 storey | Wall & Roof Frame | Timber | Steel | Block | | | |
| | | | | | | | | | | |
| oilet | Sewer | Treatment Plant | | | | | | | | |
| ther Notes: ease advise if you | require spec | ial sizes for the roo | ms otherwise we will | use STD rooms sizes | | | | | | |
| | | | | | | | | | | |
| | | | | | | | | | | |
| | | | | | | | | | | |
| | | | | | | | | | | |
| | | | | | | | | | | |
| | | | | | | | | | | |
| | | | | | | | | | | |
| | | | | | | | | | | |

Custom Changes

Custom changes are easy. Just fill in this form and fax it to us. If you have a rough sketch you can send that as well.

We will quote the changes and email it to you.

You can email the form to

admin@australianfloorplans.com

 \circ

Fax: 07 33190916



2 Storey Homes Ebook more details HERE



Bathrooms Ebook more details HERE



1 Storey Homes Ebook more details HERE



House Facades and Home Fronts details HERE



Duplex Designs more details HERE

